# Pacific Teak MILLWORKS



Product Catalogue & List Pricing. 2019

# PRODUCT SUMMARY

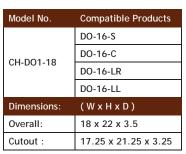
Pacific Teak Millworks outdoor cabinetry insert program is a modular, component-based system in which the door frames are packaged separately from the doors; and drawer boxes separately from the drawer fronts. This "Common Chassis" approach offers the customer three distinctive door/drawer style options that can be paired with, or mix-matched to each chassis. This program maximizes choices and flexibility for the customer and provides them the opportunity to create a truly custom outdoor kitchen, beverage bar, outdoor living room, or entertainment area.

All our products feature solid teak construction for outstanding outdoor quality and durability. Door designs are inset with a beveled outer flange for a clean, attractive look and simple installation. They feature premium Blum® Clip Top, soft/ self closing hinges for outstanding operation, and easy door installation and maintenance. Drawers are also inset with beveled flange and feature premium self/ soft close undermount drawer glides. Drawers also include an exclusive PVC bottom for additional durability and easy cleanup.

# ACCESS DOOR AND STORAGE CHASSIS'

## 18" Single Door Chassis.

Our 18" Single Access Door Chassis is the obvious solution for access to bar sinks, side burners, and other small, built-in appliances. It is reversible for use as either a left or right side hinge installation and accommodates any of our 3 distinctive styles of 16" doors.



Specifications:	
Solid Teak Wood	
BLUM Clip Top®	
Inset/ Left or Right (Reversible)	
10 year/ Lifetime	

List Price: **\$185.00** 

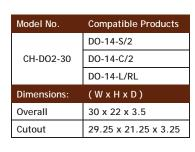
List Price: **\$250.00** 

List Price: **\$265.00** 

Shipping Wt.	5.07 lbs.
Cubes	1.05

#### 30" Double Door Chassis.


Pacific Teak's 30" Double Access Door perfectly complements smaller grills under 34". The chassis accepts any of our 3 distinctive styles of 14" doors, which are inset mounted, and butt-close with no center stile for easy, open access.



Specifications:	
Material	Solid Teak Wood
Hinge Type	BLUM Clip Top®
Door Style	Inset/ Butt Close
Warranty	10 year/ Lifetime
Shipping Wt.	6.39 lbs.
Cubes	1.72

#### 34" Double Door Chassis.

The 34" Double Access Door provides the perfect complement to grills over 33". It uses any of our 3 distinctive styles of 16" doors, which mount inset, and butt-close with no center stile for wide, open access.



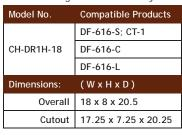
Model No.	Compatible Products
CH-DO2-34	DO-16-S
	DO-16-C
	DO-16-LR
	DO-16-LL
Dimensions:	( W x H x D )
Overall	34 x 22 x 3.5
Cutout	33.25 x 21.25 x 3.25

Specifications:	
Material	Solid Teak Wood
Hinge Type	BLUM Clip Top®
Door Style	Inset/ Butt Close
Warranty	10 year/ Lifetime

Shipping Wt.	6.83 lbs.
Cubes	1.94

# 18" Single Drawer Chassis.

Pacific Teak's 18" Single Drawer Chassis provides great storage for kitchen utensils and serving ware, yet is small enough to fit above any of our larger lower cabinets on a standard 36" high counter top.



Specifications:	
Material	Solid Teak Wood
Hardware	Soft Close/ Undermount
Drawer Type	Inset w/ Beveled Flange
Warranty	10 Yr./ 5 Yr.
Shipping Wt.	17.2 lbs.
Cubes	2.08

List Price: **\$400.00** 

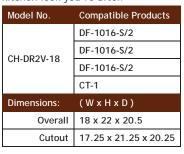
List Price: **\$725.00** 

List Price: **\$815.00** 

List Price: **\$715.00** 

#### 18" Double Drawer Chassis.

Our 18" Double Drawer Chassis provides mega storage for cooking and kitchen utensils, grilling tools and serving ware. The chassis accepts any of our 3 attractive styles of 10" drawer faces for the custom kitchen look you're after.

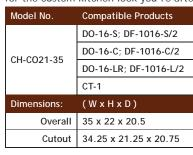


Specifications:	
Material	Solid Teak Wood
Hardware	Soft Close/ Undermount
Drawer Type	Inset w/ Beveled Flange
Warranty	10 Yr./ 5 Yr.

Shipping Wt.	27.56 lbs.
Cubes	5.29

#### 35" 2 Drawer/ 1 Door Chassis.

The perfect under-grill cabinet when available space is at a premium. Our Combo provides the necessary grill access while offering ample storage for cooking and kitchen utensils, grilling tools and serving ware. The chassis accepts any combination of our 3 distinctive styles of 16" doors and 10" drawer faces for the custom kitchen look you're after.



Specifications:	
Material	Solid Teak Wood
Hardware	BLUM Clip Top®
	Soft Close/ Undermount
Door Style	Inset w/ Beveled Flange
Warranty	10 Yr./ Lifetime/ 5 Yr.
Shipping Wt.	33.29 lbs.
Cubes	10.09

#### 18" LP Tank/ Waste Can Pullout Chassis.

Our standard depth, 18" LP Tank/ Dual Trash Can Pullout Chassis is a heavy duty design using 2 pairs of side mount glides to support maximum weight without sagging. It easily fits 2 21 qt. kitchen wastebaskets, 1 13 gal. wastebasket or a 20 lb. propane tank. It can also conveniently store bags of charcoal, wood, or other solid fuels, and accepts any of our 3 distinctive styles of 16" doors.



Model No.	Compatible Products
CH-POTT-18	DO-16-S; LPT-1
	DO-16-C
	DO-16-LR
	DO-16-LL
Dimensions:	(W x H x D)
Overall	18 x 22 x 20.5
Cutout	17.25 x 21.25 x 20.75

Specifications:	
Material	Solid Teak Wood
Hardware	Soft Close/ Sidemount (2 pr.)
Drawer Type	Inset w/ Beveled Flange
Warranty	10 Yr./ 5 Yr.
Can Size	2 ea. 21 qt/ 1 ea. 36 qt.
Shipping Wt.	29.54 lbs.
Cubes	5.29





The new, larger 18" LP Tank/ Dual Trash Can Pullout Chassis features the same versatility and strength qualities as the CH-POTT-18, but with 3" extra depth to accomodate 2 full sized 13 gal. wastebaskets, or a larger supply of charcoal. The heavy duty design uses 2 pairs of full extension side mount glides to support maximum weight without sagging. The chassis uses any of our 3 distinctive styles of 16" doors.

Model No.	Compatible Products
CH-POHDL-18	DO-16-S; LPT-2
	DO-16-C
	DO-16-LR
	DO-16-LL
Dimensions:	(W x H x D)
Overall	18 x 22 x 23.5
Cutout	17.25 x 21.25 x 23.75

Specifications:	
Material	Solid Teak Wood
Hardware	Soft Close/ Sidemount (2 pr.)
Drawer Type	Inset w/ Beveled Flange
Warranty	10 Yr./ 5 Yr.
Can Size	2 ea. 36 qt.
Shipping Wt.	29.54 lbs.
Cubes	5.98

# **6" SINGLE DRAWER FRONTS** For use with 18" Single Drawer Chassis only.

and matching door and drawer styles for a true custom look.

6" x 16" Drawer Front - Shaker Panel

The classic "Shaker" panel design is a clean, recessed flat panel set into a solid 1" thick frame. This simple, yet timeless design looks fantastic as a total kitchen, but also lends itself perfectly to mixing

List Price: \$75.00

List Price: **\$85.00** 

List Price: **\$65.00** 

List Price: *\$775.00* 



Model No.	Compatible Products
DF-616-S	CH-DR1H-18
Dimensions:	(W x H x D)
Product	15.8 x 5.9 x .9
Package	16.61 x 6.85 x 1.73

Specifications:	
Material	Solid Teak Wood
Warranty	10 Yr.
Shipping Wt.	2.20 lbs.
Cubes	0.11

6" x 16" Drawer Front - Cottage Panel

The traditional "Cottage" panel design features solid tongue and groove vertical slats recessed into a solid 1" thick drawer frame. This timeless design fits perfectly with any architecture and island finish material.



Model No.	Compatible Products
DF-616-C	CH-DR1H-18
Dimensions:	( W x H x D )
Product	15.8 x 5.9 x .9
Package	16.61 x 6.85 x 1.73

Specifications:	
Material	Solid Teak Wood
Warranty	10 Yr.
Shipping Wt.	2.20 lbs.
Cubes	0.11

6" x 16" Drawer Front - Louver Panel

Nothing says paradise like traditional Louvered doors. This design features solid, fixed position louvers integrated into a solid 1" thick drawer frame. Though generally thought of along with tropical island homes, this classic design is compatible with any architecture and island finish material.



Model No.	Compatible Products
DF-616-L	CH-DR1H-18
Dimensions:	( W x H x D )
Product	15.8 x 5.9 x .9
Package	16.61 x 6.85 x 1.73

Specifications:	
Material	Solid Teak Wood
Warranty	10 Yr.
Shipping Wt.	2.43 lbs.
Cubes	0.11

# 10" DOUBLE DRAWER FRONTS

Packaged in pairs only for use with 18" Double Drawer Chassis' and Combos.



10" x 16" Drawer Fronts - Shaker Panel (2 each) List Price: \$180.00

The classic "Shaker" panel design is a clean, recessed flat panel set into a solid 1" thick frame. This simple, yet timeless design looks fantastic as a total kitchen, but also lends itself perfectly to mixing and matching door and drawer styles for a true custom look.

Model No.	Compatible Products
DF-1016-S/2	CH-DR2V-18
	CH-CO21-35
Dimensions:	( W x H x D )
Product	15.8 x 9.9 x .9 (each)
Package	16.61 x 10.86 x 2.67

Specifications:	
Material	Solid Teak Wood
Warranty	10 Yr.

Shipping Wt.	6.61 lbs.
Cubes	0.28



10" x 16" Drawer Fronts - Cottage Panel (2 each) List Price: \$200.00

10" drawer fronts are for use with 18" Double Drawer Chassis' and Combos and are sold in pairs. The traditional "Cottage" panel design features solid tongue and groove vertical slats in a solid 1" thick drawer frame. This timeless design fits perfectly with any architecture and island finish material.

Model No.	Compatible Products
DF-1016-C/2	CH-DR2V-18
	CH-CO21-35
Dimensions:	(W x H x D)
Product	15.8 x 9.9 x .9 (each)
Package	16.61 x 10.86 x 2.67

Specifications:	
Material	Solid Teak Wood
Warranty	10 Yr.

Shipping Wt.	6.61 lbs.
Cubes	0.28



10" x 16" Drawer Fronts - Louver Panel (2 each) List Price: \$220.00

10" drawer fronts are for use with 18" Double Drawer Chassis' and Combos and are sold in pairs. Timeless and functional, our Louver doors allow air and light to filter through the island without seeing inside it. Our design features solid, fixed position louvers integrated into a solid 1" thick door frame. Though commonly thought of along with tropical island homes, this classic design is compatible with any architecture and island finish material.

Model No.	Compatible Products
DF-1016-L/2	CH-DR2V-18
	CH-CO21-35
Dimensions:	(W x H x D)
Product	15.8 x 9.9 x .9 (each)
Package	16.61 x 10.86 x 2.67

Specifications:	
Material	Solid Teak Wood
Warranty	10 Yr.

Shipping Wt.	6.83 lbs.
Cubes	0.28

# 14" CABINET DOORS

Packaged in pairs only for use with our 30" Double Door Chassis.



14" Doors - Shaker Panel (2 each)

The classic "Shaker" panel design is a clean, recessed flat panel set into a solid 1" thick frame. This simple, yet timeless design looks fantastic as a complete outdoor room, but also lends itself perfectly to mixing and matching door and drawer styles for the true custom creation.

Model No.	Compatible Products
DO-14-S/2	CH-DO2-30
Dimensions:	(W x H x D)
Product (ea.)	14 x 20 x 1
Package	14.68 x 20.83 x 2.67

Specifications:	
Material	Solid Teak Wood
Warranty	10 Yr.
Shipping Wt.	11.4 lbs.
Cubes	0.47

List Price: **\$280.00** 

List Price: **\$290.00** 

List Price: **\$315.00** 

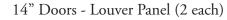


14" Doors - Cottage Panel (2 each)

The traditional "Cottage" panel design features solid tongue and groove vertical slats recessed into a solid 1" thick door frame. This timeless design fits perfectly with any architecture and island finish material.

Model No.	Compatible Products
DO-14-C/2	CH-DO2-30
Dimensions:	(W x H x D)
Product (ea.)	14 x 20 x 1
Package	14.68 x 20.83 x 2.67

Specifications:	
Material	Solid Teak Wood
Warranty	10 Yr.
Shipping Wt.	11.8 lbs.
Cubes	0.47



Nothing says "vacation paradise" like classic louvered doors. Timeless and functional, our Louver doors allow air and light to filter through the island without letting you to see inside it. This design features solid, fixed position louvers integrated into a solid 1" thick door frame. Though generally thought of

along with tropical island homes, this classic design is compatible with any architecture and island finish material.



Model No.	Compatible Products
DO-14-L/RL	CH-DO2-30
Dimensions:	( W x H x D )
Product (ea.)	14 x 20 x 1
Package	14.68 x 20.83 x 2.67

Specifications:	
Material	Solid Teak Wood
Warranty	10 Yr.
Shipping Wt.	11.8 lbs.
Cubes	0.47

# 16" CABINET DOORS

Our most versatile products. Sold in single packages for use with our Single Access Door, 34" Double Access Doors, Both Pullouts, and Combo chassis.



#### 16" Door - Shaker Panel

The classic "Shaker" panel design is a clean, recessed flat panel set into a solid 1" thick frame. This simple, yet timeless design looks fantastic as a complete kitchen, but also lends itself to mixing and matching door and drawer styles for a true custom look.

Compatible Products
CH-DO1-18; CH-DO2-34
CH-CO21-35; CH-POTT-18
CH-POHDL-18
( W x H x D )
15.8 x 19.8 x .9
16.61 x 20.83 x 1.73

Specifications:	
Material	Solid Teak Wood
Warranty	10 Yr.

List Price: \$155.00

List Price: **\$160.00** 

List Price: **\$170.00** 

Shipping Wt.	5.95 lbs.
Cubes	0.47



# 16" Door - Cottage Panel

The traditional "Cottage" panel design features solid tongue and groove vertical slats recessed into a solid 1" thick door frame. This timeless design fits perfectly with any architecture and island finish material.

Model No.	Compatible Products
DO-16-C	CH-DO1-18; CH-DO2-34
	CH-CO21-35; CH-POTT-18
	CH-POHDL-18
Dimensions:	(W x H x D)
Product	15.8 x 19.8 x .9
Package	16.61 x 20.83 x 1.73

Specifications:	
Material	Solid Teak Wood
Warranty	10 Yr.

Shipping Wt.	6.17 lbs.
Cubes	0.35



#### 16" Doors - Louver Panel

Nothing says "vacation paradise" like classic louvered doors. Timeless and functional, our Louver doors allow air and light to filter through the island without letting you to see inside it. Our design features solid, fixed position louvers integrated into a solid 1" thick door frame. Though generally thought of along with tropical island homes, this classic design is compatible with any architecture and island finish material. This design is available in right and left hinge models

Model No.	Compatible Products
DO-16-LR	CH-DO1-18; CH-DO2-34
DO-16-LL	CH-CO21-35; CH-POTT-18
	CH-POHDL-18
Dimensions:	(W x H x D)
Product	15.8 x 19.8 x .9
Dookogo	14 41 y 20 02 y 1 72

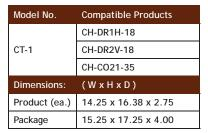
Specifications:	
Material	Solid Teak Wood
Warranty	10 Yr.

Shipping Wt.	7.05 lbs.
Cubes	0.35

# **ACCESSORIES**

Cutlery Tray List Price: \$85.00

A Cutlery Tray is a must in any kitchen for organizing utensils and serving ware, and it shouldn't be any different outdoors. This one fits perfectly in all our drawer boxes.



Specifications:	
Material	Solid Teak Wood
Warranty	10 Yr.

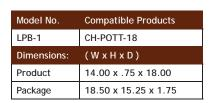
Shipping Wt.	4.50 lbs.
Cubes	0.61

List Price: **\$70.00** 

List Price: \$85.00

# 20 lb. LP Tank Base Support


The LPB-1 insert is used specifically as a holder/ stabilizer for 20 lb. LP tanks in our CH-POTT-18 Pullout. It features a solid teak frame with a PVC top for durability and easy cleanup.



Specifications:	
Material	Solid Teak Wood/ PVC
Warranty	10 Yr.
Shipping Wt.	2.75
Cubes	0.29

# 20 lb. LP Tank Base Support

The LPB-2 insert is used specifically as a holder/stabilizer for 20 lb. LP tanks in our CH-POHDL-18 Pullout. It features a solid teak frame with a PVC top for durability and easy cleanup.



Model No.	Compatible Products
LPB-2	CH-POHDL-18
Dimensions:	(W x H x D)
Product	14.00 x .75 x 21.00
Package	21.50 x 15.25 x 1.75

Specifications:	
Material	Solid Teak Wood/ PVC
Warranty	10 Yr.
Shipping Wt.	3.50
Cubes	0.28

# CARING FOR TEAK

#### About Teak

Teak is a dense, coarse, close-grained hardwood. It contains high levels of resinous oils that make it naturally resistant to moisture, repellent to insects, and impervious to the drying effects of weather including hot sun, rain, frost and snow. Teak also contains silica, which creates a density in the wood that make it resistant to mold and fungal decay, water, rotting, warping, shrinking, swelling and many damaging chemicals. Teak will not cause metals it comes in contact with to rust or corrode, and it will last a good 75 to 100 years virtually unaffected when left unprotected outdoors. Teak is the only wood that can make these claims. No other wood compares to teak regarding its durability, elegance, stability and low maintenance; making it the top choice for shipbuilders and outdoor furniture makers alike worldwide for centuries. Over time, teak gradually changes color from the golden honey color to the silver-grey patina which distinguishes finely aged, outdoor teak. After a while this silver-grey patina progresses to a darker grey- greenish look if it remains untreated.

#### Caring for Teak

One of the greatest features of quality teak wood is that it requires very little maintenance and ages gracefully. If you appreciate the natural color of aged teak, then all you really have to do to keep it looking good is give it an occasional cleaning. A good rinse once or twice a month with a garden hose and wipe down with a towel is plenty in most cases. If you prefer the golden color of new teak, more regular cleanings will maintain much of the original hue. You can also treat teak wood with a teak protector or sealer. This will not extend the life of the wood, but it will preserve the golden honey tone that many people love. Oiling teak will also preserve teak's golden color, but starts a maintenance regimen that involves cleaning and re-oiling every 3 months to 1 year. Regular cleanings are important to remove contaminants from the wood which can grow mold or fungus and eventually damage the exterior of the wood. If you notice little dark spots on the wood's surface, clean them as soon as possible. In a harsher environment, or when cleaning has been neglected, a light scrub with a teak cleaner or mild dish soap and clean water with a soft, nylon bristle brush is all it takes. We do not recommend using a pressure washer to clean our teak cabinetry, but it can be done as long as you do so very carefully and are aware that too much pressure can damage the surface of the wood. Use only low pressure, a wide spray nozzle, and keep the tip at least 12" away from the teak.

### A Note About Color Staining

Wood stains are intended to be permanent. Once you stain teak, you can't un-stain it. In other words, you cannot return to the natural golden brown or silver-grey color without numerous sandings. If you choose to stain teak after it has turned silver-grey, you must first sand it before applying stain.

#### A Note About Oiling

The natural oils that protect teak wood from weather, pests and rot is always inside the wood. Additional coats of oil added to the exterior won't soak in and penetrate the wood to protect it. In fact, commercial "teak oil" may actually deplete the oils that are there naturally. This is because "teak oil" includes solvents which can break down and damage the natural oils in teak wood. If you decide you want to oil your teak, 100% tung oil or linseed oil is a better choice. Oils may also hold moisture and contaminants that can develop mold and fungus.

If you've already applied teak oil to your teak, don't panic. Just give it a good cleaning to remove the oil, then apply teak protector, or tung or linseed oil if you wish. Another option is to lightly sand the very outer surface layer of the wood. This will expose a new layer of fresh wood that will have a golden tone.

# WARRANTY

At Pacific Teak Millworks we are committed not only to providing the most beautiful outdoor grill island cabinetry available, but also the highest quality. We stand behind this claim with a limited 10-Year warranty.

Pacific Teak Millworks warrants to the original purchaser that your outdoor cabinetry will be free of defects in materials and work-manship for a period of ten-years from the original date of purchase. In addition, door hinges are warranted to the original owner for as long as you own your cabinetry, and our drawer glides are covered for a period of 5 years.

For the purposes of this Warranty, "Defects" are defined as imperfections in materials or manufacturing that negatively and significantly impact visual quality, or that impair the use or structural integrity of the product. If a defect is found, we will provide a replacement part or product, or make the appropriate repair as determined proper and appropriate at our sole discretion.

#### Exclusions.

Natural variations in wood color and grain are natural to "living finishes" and are not considered "defects" under the terms of this warranty. Teak wood will also naturally patina, and change color over time and with normal use. Checking, or sleight cracking of teak wood is also a normal and natural occurrence of the wood that will not affect its integrity, and should be expected.

Shipping damage, damage incurred as a result of improper installation, unauthorized modification or repair, and damage due to improper cleaning, misuse or neglect are not covered. Normal wear and tear, or deterioration resulting from the normal, regular use of the cabinetry is also not warranted.

#### Terms and Conditions.

- This warranty covers only outdoor cabinetry manufactured by Pacific Teak Millworks.
- This warranty applies to the original purchaser of the cabinetry only with proof of purchase.
- If you receive an item that is defective, you MUST contact: info@pacificteakmillworks.com with the specific issue immediately upon receipt of the defective product.
- Shipping Damage. Items damaged in transit MUST be reported immediately upon receipt of delivery. Your assistance will be required during the claims process.
- All items being exchanged must be sent in original condition, unused in our opinion.
- All returns must be authorized with an RA # (Return Authorization Number) that must be obtained prior to sending back your item. Contact: info@pacificteakmillworks.com to receive an RA number. A copy of your purchase receipt must be included.
- You are responsible for shipping the item back to us in its original packaging and we do not accept responsibility for lost or damaged packages.
- This warranty does not cover any damage or loss or condition that is beyond the control of Pacific Teak Millworks including but not limited to cases of infestation, negligence, misuse, vandalism, wind damage, hurricanes, tornadoes, floods, fire, earthquake or any other similar acts of Force Majeure.
- · Pacific Teak Millworks reserves the right to update or modify these terms and conditions at any time without prior notice.



33951 Valencia Place Dana Point, CA 92629 info@pacificteakmillworks.com www.pacificteakmillworks.com





SLVK is the Indonesian governmental certification program that establishes legal standards for wood related industries to preserve the environmental and economic aspects of this valuable natural resource, but also the quality of life of its people. All Pacific Teak Millworks products are built under this certification which ensures in an officially transparent manner, that all our cabinetry is manufactured using legally and sustainably grown, harvested, and purchased timber. In addition, all our raw materials are purchased from suppliers either PEFC or FSC certified at the source.